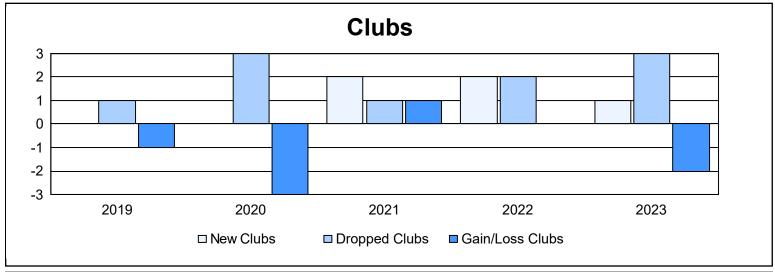
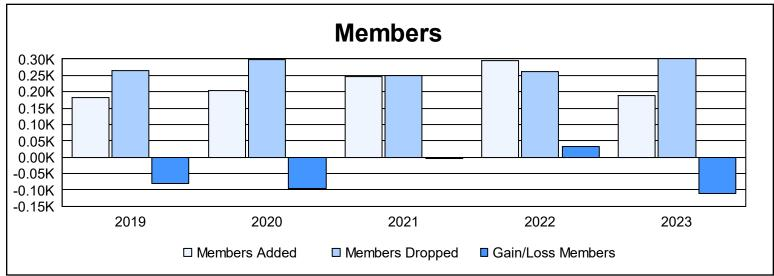
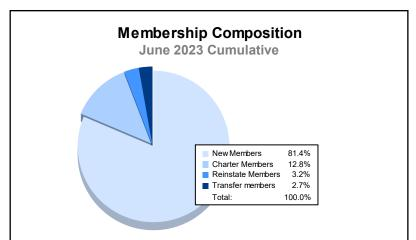
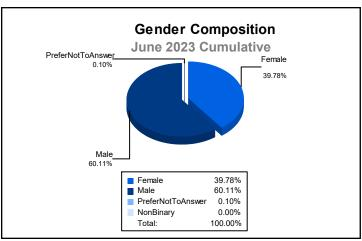
District 5M 9 As of June 2023 Cumulative

Year	New Clubs	Dropped Clubs	Gain/ Loss Clubs	New Members	Charter Members	Reinstate Members	Transfer Members	Total Member Added	Total Members Dropped	Gain/ Loss Members
2018-2019	0	1	-1	152	3	17	11	183	264	-81
2019-2020	0	3	-3	153	11	15	24	203	298	-95
2020-2021	2	1	1	139	75	13	20	247	250	-3
2021-2022	2	2	0	206	63	9	16	294	262	32
2022-2023	1	3	-2	153	24	6	5	188	300	-112
Average	1	2	-1	161	35	12	15	223	275	-52









MBR0065 Page 2 of 2 9/8/2023 4:12:23PM